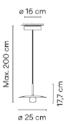
Design By Lievore Altherr

Tempo pendant lamps are a design by Lievore Altherr. Suspended from the cable, the blown glass diffuser offers subtle nuances of transparency and translucency. All models of the Tempo collection incorporate LED lighting.

# Model Sheet







Optional : Extra cable length
Min. quantity, upcharge and extra lead time
apply [EN]

#### Finish

58 Cream RAL 7044

37 Terra Red NCS S 4040-Y70R



18 Graphite ADAPTA RF 9913 WX

LED temperature color

2700 K / 3000 K

Dimming

Push; 1-10V / DALI-2 / Casambi

Instalation type

Surface Canopy / Surface Free Wire / Remote Micro / Built-in XS

Materials

LED support: Aluminum Diffuser: Blown-glass Ceiling rose: Steel

Light source

1x LED 4W 350mA

E

LED

CRI>90 440.81 lm 110 2700 K / 3000 K

Driver

Constant Current 350 110~240

V V 50~60 Hz HZ















Hanging lamps

Packaging

1 Box

0.32 m x 0.29 m x 0.169 m Gross weigth 2.5

Net weigth 2 Vol. 0.0156

## Lighting effect

## **General Lighting**

Lamp for general lighting that equally distributes the light in all directions.



# Photometric Data

Efficiency Coordinate System Total Flux Maximum Value

54.76 lm/W CG 301.62 lm 235.37 cd

# Other Applications





# 5772

Design By Lievore Altherr

Tempo pendant lamps are a design by Lievore Altherr. Suspended from the cable, the blown glass diffuser offers subtle nuances of transparency and translucency. All models of the Tempo collection incorporate LED lighting.

# Model Sheet







Optional: Extra cable length Min. quantity, upcharge and extra lead time apply [EN]

#### Finish

58 Cream RAL 7044



18 Graphite ADAPTA RF 9913 WX



37 Terra Red NCS S 4040-Y70R

LED temperature

2700 K / 3000 K / 4000 K

Dimming

DALI-2 / Casambi / Push; 1-10V

Instalation type

Remote Micro / Surface Canopy / Built-in XS / Surface Free Wire

Materials

LED support: Aluminum Diffuser: Blown-glass Ceiling rose: Steel

Light source

1x LED 4W 350mA

E

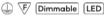
LED

CRI>90 440.81 lm 110 2700 K / 3000 K / 4000 K

Driver

Constant Current 350 110~240 V V 50~60 Hz HZ











**Application** 

Hanging lamps

Packaging

0.267 m x 0.278 m x 0.202 m

Gross weigth 1.8 Net weigth 1.2 Vol. 0.0149

## Lighting effect

# **General Lighting**

Lamp for general lighting that equally distributes the light in all directions.

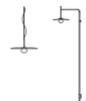


# Photometric Data

Efficiency Coordinate System **Total Flux** Maximum Value

52.97 lm/W CG 292.12 lm 263.81 cd

# Other Applications





# 5774


Design By Lievore Altherr

Tempo pendant lamps are a design by Lievore Altherr. Suspended from the cable, the blown glass diffuser offers subtle nuances of transparency and translucency. All models of the Tempo collection incorporate LED lighting.

# Model Sheet







Optional: Extra cable length Min. quantity, upcharge and extra lead time apply [EN]

#### Finish



37 Terra Red NCS S 4040-Y70R



18 Graphite ADAPTA RF 9913 WX

58 Cream **RAL 7044** 

LED temperature

2700 K / 3000 K

Dimming

DALI-2 / Casambi / Push; 1-10V

Instalation type

Remote XXS / Surface Canopy / Surface Free Wire / Built-in XS

Materials

LED support: Aluminum Diffuser: Blown-glass Ceiling rose: Steel

Light source

1x LED 4W 350mA

E

LED

CRI>90 440.81 lm 110 2700 K / 3000 K

Driver

Constant Current 350 110~240 V V 50~60 Hz HZ













Hanging lamps

Packaging

0.267 m x 0.278 m x 0.202 m

Gross weigth 2 Net weigth 1.4 Vol. 0.0149

# Lighting effect

# **General Lighting**

Lamp for general lighting that equally distributes the light in all directions.

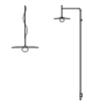


#### Photometric Data

Efficiency Coordinate System **Total Flux** Maximum Value

55.71 lm/W CG 302.04 lm 203.44 cd

# Other Applications





# 5776


Design By Lievore Altherr

Tempo pendant lamps are a design by Lievore Altherr. Suspended from the cable, the blown glass diffuser offers subtle nuances of transparency and translucency. All models of the Tempo collection incorporate LED lighting.

# Model Sheet







Optional : Extra cable length
Min. quantity, upcharge and extra lead time
apply [EN]



37 Terra Red NCS S 4040-Y70R



62 Green NCS S 3010-G20Y



18 Graphite ADAPTA RF 9913 WX

LED temperature

2700 K / 3000 K

Dimming

Push; 1-10V / DALI-2 / Casambi

Instalation type

Surface Canopy

Materials

LED support: Aluminum Diffuser: Blown-glass Ceiling rose: Steel

Light source

1 x LED 4W 350mA



LED


CRI>90 440.81 lm 110 2700 K / 3000 K

Driver

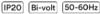
Constant Current 350 110~240 V V 50~60 Hz HZ



















**Application** 

Hanging lamps

**Packaging** 

0.51 m x 0.51 m x 0.165 m Gross weigth 12.4 Net weigth 4

Vol. 0.0429

# Lighting effect

## **General Lighting**

Lamp for general lighting that equally distributes the light in all directions.

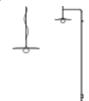


# Photometric Data

Efficiency Coordinate System Total Flux Maximum Value

57.61 lm/W CG 317.77 lm 315.71 cd

# Other Applications



# 5778


Design By Lievore Altherr

Tempo pendant lamps are a design by Lievore Altherr. Suspended from the cable, the blown glass diffuser offers subtle nuances of transparency and translucency. All models of the Tempo collection incorporate LED lighting.

# Model Sheet







Optional : Extra cable length Min. quantity, upcharge and extra lead time apply [EN]

#### Finish

62 Green NCS S 3010-G20Y



18 Graphite ADAPTA RF 9913 WX



37 Terra Red NCS S 4040-Y70R

LED temperature

2700 K / 3000 K

Dimming

Push; 1-10V / Casambi / DALI-2

Instalation type

Surface Canopy

Materials

LED support: Aluminum Diffuser: Blown-glass Ceiling rose: Steel

Light source

1 x LED 4W 350mA

E

LED

CRI>90 440.81 lm 110 2700 K / 3000 K

Driver

Constant Current 350 110~240

V V 50~60 Hz HZ

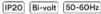














Hanging lamps

**Packaging** 

**Application** 

1 Box 0.328 m x 0.328 m x 0.422 m

Gross weigth 4 Net weigth 2.5 Vol. 0.0454

## Lighting effect

## **General Lighting**

Lamp for general lighting that equally distributes the light in all directions.

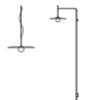


# Photometric Data

Efficiency Coordinate System **Total Flux** Maximum Value

47.27 lm/W CG 261.43 lm 190.70 cd

# Other Applications






# 5780

Design By Lievore Altherr

Tempo pendant lamps are a design by Lievore Altherr. Suspended from the cable, the blown glass diffuser offers subtle nuances of transparency and translucency. All models of the Tempo collection incorporate LED lighting.

# Model Sheet







Optional : Extra cable length
Min. quantity, upcharge and extra lead time
apply [EN]

## Finish

37 Terra Red NCS S 4040-Y70R



62 Green NCS S 3010-G20Y



18 Graphite ADAPTA RF 9913 WX

LED temperature color

2700 K / 3000 K

Dimming

DALI-2 / Casambi / Push; 1-10V

Instalation type

Surface Canopy

Materials

LED support: Aluminum Diffuser: Blown-glass Ceiling rose: Steel

Light source

1 x LED 4W 350mA



LED

CRI>90 440.81 lm 110 2700 K / 3000 K

Driver

Constant Current 350 110~240 V V 50~60 Hz HZ















**Application** 

Hanging lamps

**Packaging** 

1 Box 0.41 m x 0.41 m x 0.2 m Gross weigth 4 Net weigth 2.5

Vol. 0.0336

# Lighting effect

## **General Lighting**

Lamp for general lighting that equally distributes the light in all directions.



# Photometric Data

## Other Applications

